Final – Result

Pos	No	Driver	Time	Best Lap
1	17	Brazil	01:01:23.5840	01:30.395
2	6	Germany	+00:00:01.4370	01:30.520
3	19	Czech Republic	+00:00:04.9670	01:30.590
4	26	Japan	+00:00:17.7940	01:31.115
5	34	Chile	+00:00:18.5830	01:30.822
6	3	Spain	+00:00:23.1450	01:30.785
7	40	Malaysia	+00:00:31.3250	01:30.837
8	33	Slovakia	+00:00:33.0540	01:30.997
9	57	France	+00:00:33.7200	01:30.822
10	20	United States of America	+00:00:34.4150	01:30.770
11	22	Estonia	+00:00:38.5330	01:31.185
12	29	Australia*	+00:00:40.9320	01:31.150
13	54	Portugal	+00:00:41.6350	01:31.187
14	10	Sweden*	+00:00:44.7520	01:30.990
15	45	Singapore	+00:00:45.4260	01:30.880
16	41	Hong Kong, China*	+00:00:59.7470	01:30.920
17	2	Netherlands	+00:01:11.8550	01:31.037
18	31	Greece	+00:01:15.0010	01:31.142
19	23	Belgium*	+00:02:40.7360	01:30.870
20	49	Morocco*	+1 lap	01:30.855

- * Car #23 received a warning
- * Car #41 received a Drive Through penalty
- * Car #49 received a Drive Through penalty
- * Car #10 received a 5 second post race time penalty
- * Car #29 received a 10 second post race time penalty



Posted at: 18:15







Semi Final 1 – Result

Pos	No	Driver	Time	Best Lap
1	17	Brazil	30 Laps	01:30.480
2	6	Germany	+4.244	01:30.650
3	3	Spain	+14.974	01:30.962
4	26	Japan	+15.324	01:30.655
5	45	Singapore	+23.104	01:30.442
6	57	France	+23.614	01:30.992
7	33	Slovakia	+27.518	01:31.322
8	22	Estonia	+28.621	01:31.442
9	10	Sweden	+29.322	01:31.542
10	31	Greece	+33.330	01:31.485
11	1	United Kingdom	+35.964	01:31.155
12	13	Malta	+42.255	01:31.772
13	24	Argentina	+51.167	01:31.590
14	14	Serbia	+51.572	01:31.615
15	25	Switzerland	+62.320	01:31.045
16	55	Qatar	+64.286	01:31.952
17	12	Peru*	+78.360	01:31.810
18	51	Iceland	+1 LAP	01:31.915
19	15	Türkiye*	DSQ	01:31.105
20	50	Venezuela*	DSQ	01:30.840

* Car #12 received a Drive Through penalty

* Car #15 was disqualified


---TS

Posted at: 11:36

* Car #50 was disqualified







Semi Final 2 – Result

Pos	No	Driver	Time	Best Lap
1	19	Czech Republic	01:00:01.1420	01:30.305
2	23	Belgium*	+00:00:15.3570	01:30.822
3	34	Chile	+00:00:15.9870	01:30.782
4	40	Malaysia	+00:00:16.5960	01:30.705
5	41	Hong Kong, China	+00:00:21.7170	01:31.002
6	2	Netherlands	+00:00:23.1630	01:31.117
7	20	United States of America	+00:00:23.6910	01:31.102
8	49	Morocco*	+00:00:24.1240	01:30.872
9	29	Australia	+00:00:28.1060	01:31.047
10	54	Portugal	+00:00:29.3260	01:31.202
11	48	Korea, Republic of	+00:00:34.9580	01:31.025
12	52	Albania	+00:00:37.6090	01:31.332
13	46	Chinese Taipei	+00:00:38.2990	01:31.255
14	9	Lithuania*	+00:00:43.4130	01:30.887
15	27	Latvia	+00:00:56.2790	01:31.220
16	42	Israel*	+00:01:04.7950	01:31.235
17	30	Ukraine	+00:01:20.3530	01:32.225
18	11	Azerbaijan	+1 lap	01:31.3250
19	7	Georgia	+1 lap	01:33.3270
20	38	Bangladesh*	+2 laps	01:31.6250

- * Car #23 received a warning
- * Car #42 received a 10 second post race penalty
- * Car #9 received a Drive Through penalty
- * Car #49 received a 10 second post race penalty
- * Car #39 received a Drive Through penalty



Posted at: 13:00







Last Chance 1 – Result

Pos	No	Driver	Time	Best Lap
1	57	France	30:26.800	01:30.305
2	1	United Kingdom	+0:10.144	01:30.827
3	31	Greece	+0:12.497	01:30.835
4	13	Malta	+0:19.572	01:31.280
5	12	Peru	+0:25.793	01:31.450
6	44	Armenia*	+0:27.881	01:31.050
7	18	Dominican Republic*	+0:28.825	01:31.287
8	43	Norway	+0:30.790	01:31.147
9	39	Kosovo	+0:38.326	01:32.075
10	16	Croatia	+0:39.662	01:31.310
11	21	Nigeria	+1:48.38	01:33.315
12	32	Nepal	+1 lap	01:35.382

* Car #44 received a 10 second post race time penalty

* Car #18 received a 5 second post race time penalty

* Car #16 received a 10 second post race time penalty

Posted at: 08:11

Sven Stoppe Race Director













Last Chance 2 – Result

Pos	No	Driver	Time	Best Lap
1	52	Albania	30:28.0630	01:30.672
2	11	Azerbaijan	+00:09.3690	01:31.132
3	38	Bangladesh	+00:12.6010	01:31.197
4	46	Chinese Taipei	+00:13.3720	01:31.212
5	30	Ukraine	+00:17.2210	01:31.327
6	56	Barbados	+00:25.3490	01:31.585
7	36	Guatemala	+00:41.7010	01:31.957
8	47	Mexico	+00:43.5770	01:31.760
9	4	Austria	+00:48.6690	01:32.507
10	5	Andorra*	+00:51.6010	01:31.457
11	37	United Arab Emirates	+00:59.8480	01:31.322
12	8	Cayman Islands	+01:11.7800	01:33.180

* Car #5 received a 10 second post race time penalty


Sven Stoppe Race Director











Quarter Final 1 – Result

Pos	No	Driver	Time	Best Lap
1	17	Brazil	30:23.200	01:30.450
2	23	Belgium	+0:09.071	01:30.725
3	50	Venezuela	+0:09.729	01:30.845
4	9	Lithuania	+0:16.995	01:31.082
5	14	Serbia	+0:22.883	01:31.430
6	40	Malaysia*	+0:23.789	01:30.737
7	33	Slovakia	+0:25.452	01:31.267
8	20	United States of America	+0:31.730	01:31.202
9	55	Qatar	+0:34.610	01:31.655
10	7	Georgia	+0:35.116	01:31.672
11	57	France*	+0:42.141	01:30.652
12	56	Barbados	+0:44.169	01:31.667
13	1	United Kingdom	+0:49.902	01:31.255
14	11	Azerbaijan*	+0:53.349	01:31.075
15	31	Greece*	+0:57.201	01:31.040
16	8	Cayman Islands	+0:57.213	01:32.297
17	18	Dominican Republic*	+1:01.759	01:31.492
18	37	United Arab Emirates*	+1 lap	01:32.137

- * Car #18 received a Drive Through penalty
- * Car #57 received a Drive Through penalty
- * Car #40 received a warning
- * Car #37 received a Drive Through penalty
- * Car #31 received a Drive Through penalty
- * Car #11 received a 30 second time penalty



Posted at: 10:07









Quarter Final 2 – Result

Pos	No	Driver	Time	Best Lap
1	19	Czech Republic	30:19.600	01:30.105
2	6	Germany	+0:02.062	01:30.290
3	48	Korea, Republic of	+0:06.994	01:30.535
4	45	Singapore	+0:12.729	01:30.482
5	34	Chile	+0:13.453	01:30.925
6	25	Switzerland	+0:15.409	01:30.735
7	41	Hong Kong, China	+0:19.724	01:30.500
8	22	Estonia*	+0:20.231	01:30.855
9	42	Israel	+0:20.913	01:30.945
10	51	Iceland*	+0:35.945	01:32.020
11	52	Albania	+0:36.021	01:31.540
12	44	Armenia	+0:40.646	01:31.365
13	47	Mexico	+0:43.216	01:31.962
14	43	Norway	+0:46.003	01:31.832
15	30	Ukraine	+0:53.944	01:32.097
16	39	Kosovo*	+1:12.239	01:31.375
17	5	Andorra*	+1:14.719	01:31.170
18	32	Nepal*	+1 lap	01:36.000

- * Car #32 received a 30 second post race penalty
- * Car #51 received a penalty to hand back 1 position
- * Car #5 received a Drive Through penalty
- * Car #22 received a penalty to hand back 1 position
- * Car #39 received a warning



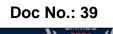
Posted at: 11:10











Quarter Final 3 – Result

Pos	No	Driver	Time	Best Lap
1	26	Japan	30:23.100	01:30.430
2	29	Australia	+0:00.854	01:30.215
3	3	Spain	+0:05.272	01:30.502
4	49	Morocco*	+0:06.365	01:30.422
5	15	Türkiye	+0:10.366	01:30.682
6	2	Netherlands	+0:11.261	01:30.677
7	10	Sweden	+0:11.830	01:30.637
8	27	Latvia	+0:16.086	01:30.905
9	24	Argentina*	+0:21.588	01:31.122
10	54	Portugal*	+0:22.006	01:30.902
11	12	Peru	+0:22.666	01:31.112
12	38	Bangladesh	+0:25.213	01:31.142
13	13	Malta	+0:25.581	01:31.152
14	46	Chinese Taipei	+0:26.312	01:31.167
15	16	Croatia	+0:35.773	01:31.175
16	36	Guatemala	+0:37.612	01:31.832
17	21	Nigeria	+1:10.163	01:32.870
18	4	Austria*	+1:38.664	01:32.095

- * Car #4 received a 10 second post race time penalty
- * Car #24 received a warning
- * Car #54 received a warning
- * Car #49 received a 5 second post race time penalty

Posted at: 12:40

Sven Stoppe Race Director














Amended General Qualifying – Total

Pos	Νο	Driver	Laps	Best lap	Gap
1	17	Brazil	3	01:29.385	-
2	19	Czech Republic	4	01:29.495	00:00.110
3	29	Australia	5	01:29.572	00:00.187
4	40	Malaysia	5	01:29.605	00:00.220
5	6	Germany	4	01:29.725	00:00.340
6	26	Japan	3	01:29.782	00:00.397
7	57	France	2	01:29.787	00:00.402
8	48	Korea, Republic of7	4	01:29.797	00:00.412
9	49	Morocco	3	01:29.800	00:00.415
10	9	Lithuania	4	01:29.870	00:00.485
11	41	Hong Kong, China	4	01:29.882	00:00.497
12	2	Netherlands	4	01:29.905	00:00.520
13	1	United Kingdom	3	01:29.915	00:00.530
14	25	Switzerland	4	01:29.935	00:00.550
15	3	Spain	4	01:29.985	00:00.600
16	23	Belgium	4	01:29.990	00:00.605
17	45	Singapore	4	01:30.007	00:00.622
18	15	Türkiye	4	01:30.022	00:00.637
19	20	United States of America	3	01:30.100	00:00.715
20	34	Chile	6	01:30.127	00:00.742
21	27	Latvia	4	01:30.187	00:00.802
22	37	United Arab Emirates	3	01:30.202	00:00.817
23	22	Estonia	4	01:30.202	00:00.817
24	16	Croatia	4	01:30.245	00:00.860

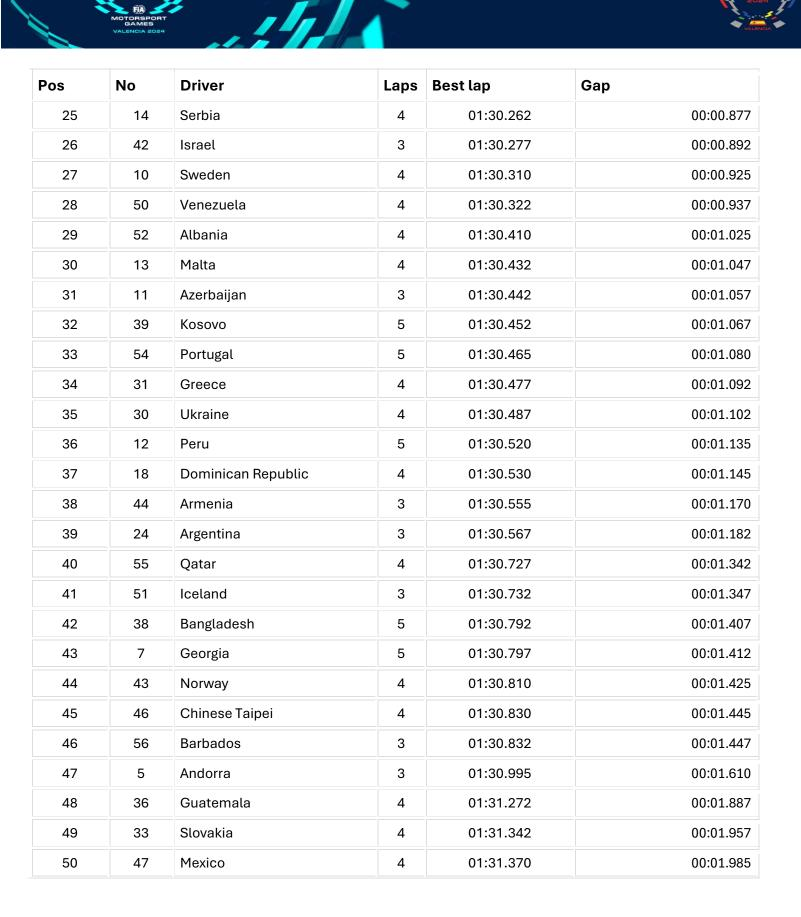


TS

Posted at: 23:00

















Esports GT – Entry List

Start Number	First Name	Last Name	Country
1	Kieran	Prendergast	United Kingdom
2	Jehannes Hindrik Abe	Santema	Netherlands
3	Andres	Mesa Eguiagaray	Spain
4	Felix	Temper	Austria
5	Elder Filipe	Cerqueira Lopes	Andorra
6	Niklas	Houben	Germany
7	Saba	Javakhishvili	Georgia
8	Karyll Shakir	Iton	Cayman Islands
9	Grantas	Kareckas	Lithuania
10	Albin	Månsson	Sweden
11	Yagub	Aliyev	Azerbaijan
12	Matias	Arevalo	Peru
13	Dean	Vella	Malta
14	Aleksandar	Celiković	Serbia
15	Kaan	Bekiroğlu	Türkiye
16	Matija	Škuljak	Croatia





17	lgor	De Oliveira Rodrigues	Brazil
18	Carlos	Abreu	Dominican Republic
19	Vojtech	Fiala	Czech Republic
20	Michael	Moening	United States of America
21	Oluwafemi	Olaoye	Nigeria
22	Juss	Parek	Estonia
23	Mathias	Kühn	Belgium
24	Mariano Andres	Rodriquez	Argentina
25	Julian	Ammann	Switzerland
26	Sota	Muto	Japan
27	Davis	Bite	Latvia
28	Lavone	Glinton	Bahamas
29	Philippa	Boquida	Australia
30	Oleksandr	Borodai	Ukraine
31	Emmanouil	Gerardis	Greece
32	Diprash	Shakya	Nepal
33	Erik	Mucska	Slovakia
34	Angel	Inostroza	Chile
35	David	Claramunt	Panama
36	Arnoldo	Daetz	Guatemala
37	Eisa	Almarar	United Arab Emirates
38	Rahul	Chakraborty	Bangladesh
39	Drilon	Ahmetaj	Kosovo
40	Naquib	Azlan	Malaysia
41	Ho Cheung	Chan	Hong Kong, China Special





			Administrative Region
42	Daniel	Berezovsky	Israel
43	Ole	Steinbråten	Norway
44	Alex	Sargsyan	Armenia
45	Muhammad Thasbeeh	Mohamed Rafik	Singapore
46	Hung-Ming	Chang	Chinese Taipei
47	Yerick Ahmet	Robles Rosales	Mexico
48	Youngchan	Kim	Korea, Republic of
49	Ahmed	Erquizi	Morocco
50	Gabriel	Parra	Venezuela
51	Sigurgeir	Ludviksson	Iceland
52	Kristi	Nani	Albania
53	Mosiami Edwin	Bogosing	Botswana
54	Ricardo	Ledo	Portugal
55	Khalid	Al Maraghi	Qatar
56	Mark-Anthony	Hinkson	Barbados
57	Mathys	Leitao	France







Pos	Νο	Driver	Laps	Best lap	Gap
51	4	Austria	5	01:32.675	00:03.290
52	8	Cayman Islands	5	01:33.800	00:04.415
53	32	Nepal	5	01:35.917	00:06.532

Car #3 was Disqualified from the General Qualifying session

52

Sven Stoppe Race Director









